Essentials Collection door style selections





Home is our place for rest and comfort, for joy and memories. As we tailor our homes to suit the needs of our families, they become a reflection of who we are.

Because cabinetry is such an integral part of our homes, Bishop Cabinets makes each cabinet to order so that you can structure your living spaces to best suit your particular needs. But cabinetry is about more than just structure, it is also about beauty. The combinations of wood species, door styles and finishes that you will find within these pages will give you literally hundreds of thousands of possibilities, so that you can create that fashion which perfectly defines you.

In this booklet you'll find door styles from our Essentials Collection, which offers predesigned door styles in many of today's most popular combinations.

The images shown on the following pages are only a small taste of those possibilities. After you've spent some time pondering what you might like, we invite you to visit your Bishop dealer to select your perfect style.

York



Recessed Panel Square upper & lower doors

Available for Framed and Full Access Cabinetry


Petersburg



Recessed Panel Square upper & lower doors

Available for Framed and Full Access Cabinetry

Zermatt



Recessed Panel Square upper & lower doors

Available for Framed and Full Access Cabinetry

Utica



Recessed Panel Square upper & lower doors

Available for Framed and Full Access Cabinetry

Dallas





Wood Specie Birch Overlay Full Finish Shown Natural finish Doors Veneer Slab uppers Veneer Slab lowers Drawer Fronts Veneer Slab shallow

Veneer Slab deep

Slab upper & lower doors

Available for Framed and Full Access Cabinetry

Soho

Slab





Wood Specie Birch Overlay Full Finish Shown Espresso stain Doors Veneer Slab uppers Veneer Slab lowers Drawer Fronts

Veneer Slab shallow Veneer Slab deep Includes integrated pulls as shown

Slab upper & lower doors

Available for Framed and Full Access Cabinetry

Norfolk

Slab



Wood Specie Birch Overlay 1/2" Finish Shown Amber stain Doors Square uppers Square lowers 2" Stiles Drawer Fronts Slab shallow Slab deep Veneer center

panels

Raised Panel Square upper & lower doors

Available for Framed Cabinetry

Springfield

Slab



Wood Specie
Birch
Overlay
1/2"
Finish Shown
Chestnut stain
Doors
Square uppers
Square lowers
2" Stiles
Drawer Fronts
Slab shallow
Slab deep

Recessed Panel Square upper & lower doors

Available for Framed Cabinetry

Lauderdale

5 Piece



Recessed Panel Square upper & lower doors

Available for Framed Cabinetry

Charleston

Slab





Wood Specie Birch

Overlay Full

Finish Shown Obsidian stain

Doors Square uppers Square lowers 2 1/4" Stiles

Drawer Fronts Slab shallow Slab deep

Recessed Panel Square upper & lower doors

Available for Framed Cabinetry



Greenbriar



Raised Panel Square upper & lower doors

Available for Framed Cabinetry

Fargo



Raised Panel Square upper & lower doors

Available for Framed Cabinetry

Asheville



Available for Framed Cabinetry

Rutland



Raised Panel Square upper & lower doors

Available for Framed Cabinetry

Paint Grade

Juneau

5 Piece Wood Specie Maple Frames MDF panels Overlay Full Finish Shown Putty paint Doors Square uppers Square lowers 2 1/2" Stiles **Drawer Fronts** 5 Piece shallow 5 Piece deep

Recessed Panel Square upper & lower doors Available for Framed and Full Access Cabinetry

Kirkwood



Slab

Wood Specie Maple Frames MDF panels

Overlay

Finish Shown Ellie Grey Paint

Doors Square uppers Square lowers 2 1/2" Stiles

Drawer Fronts Slab shallow Slab deep

Recessed Panel Square upper & lower doors Available for Framed and Full Access Cabinetry



Maple

Bridgehaven

5 Piece



Raised Panel Square upper & lower doors

Available for Framed Cabinetry

Martinique

Slab



Wood Specie Maple Overlay Full Finish Shown Pinot Noir stain Doors Square uppers

Square lowers 2 1/4" Stiles Drawer Fronts Slab shallow Slab deep

Raised Panel Square upper & lower doors

Available for Framed Cabinetry

Danbury

5 Piece



Wood Specie Maple Overlay Full Finish Shown Chestnut stain Doors Square uppers Square lowers 2 1/8" Stiles Drawer Fronts

5 Piece shallow5 Piece deep

Reversed Raised Panel Square upper & lower doors

Available for Framed Cabinetry

Quakerstown

Slab



Wood Specie Maple

Overlay Full

Finish Shown Custom paint

Doors Square uppers Square lowers 2 1/8" Stiles

Drawer Fronts Slab shallow Slab deep

Reversed Raised Panel Square upper & lower doors

Available for Framed Cabinetry

Maple

Oak

Thomaston

5 Piece



Reverse Raised Panel Square upper & lower doors with Center Battens applied to wider doors

Available for Framed Cabinetry

Essex

Slab





Wood Specie Oak Veneer Overlay Full Finish Shown Dusk Stain Doors Slab uppers Slab lowers

Drawer Fronts

Slab shallow Slab deep

Slab upper & lower doors

Available for Framed and Full Access Cabinetry



Endless Choices

Our Essentials collection consists of Hard Maple, Birch, and Oak wood species. Each species contains many distinguishing characteristics that affect its overall beauty and final finished look. During the planning stages of your new kitchen, it is vitally important to review exact samples of the wood and finish combinations you are considering. The unique characteristics of these species will cause the same applied finishes and techniques to be beautifully different in many ways.


Depending on your desired delivery date, we have many options for you to choose from when it comes to finish. We offer standard stains, paints, and specialty techniques in a standard lead-time. Or, if your project has more flexibility in time and your desired finishes are custom, we have endless choices available in our custom paint, custom stain, and non-standard finish programs. Please consult with your dealer during the planning phase of your project for a full explanation of our lead times, available finishes, and door style options.



Wood Finishes

Samples of Stains, Base Coats and Paints

These samples are only a small example of the thousands of paints, stains and base coats available. See your Bishop dealer for more! *See page 10 for custom finish options.



Wood Finishes

Hand-Applied Finish Techniques


Add any combination of these techniques to stains or base coats to create one-of-a-kind Old World finishes!



Glaze (chocolate) Shown on Offwhite base coat



Edgewear Shown on Black base coat



Physical Distress Shown on Brilliant White base coat with Oyster glaze

Samples of Glazed Finishes



Light stain w/ Black glaze on Cherry



Custom base coat w/ Chocolate glaze on Maple



Pinot Noir stain w/ Black glaze on Oak



Custom base coat w/ Chocolate glaze on Maple



Natural finish w/ Black glaze on Oak



Obsidian stain w/ Chocolate glaze on Cherry



Custom base coat w/ Chocolate glaze on Oak



Custom base coat w/ Oyster glaze on Maple



Natural finish w/ Oyster glaze on Cherry



Driftwood stain w/ Black glaze on Cherry



Medium stain w/ Mocha glaze on Cherry



Offwhite base coat w/ Oyster glaze on Oak



Cinnamon stain w/ Black glaze



Custom stain w/ Black glaze on Cherry on Cherry



Custom base coat w/ Mocha glaze on Oak



Light stain w/ Mocha glaze on Maple



Offwhite base coat w/ Chocolate glaze on Maple



Driftwood stain w/ Black glaze on Oak



Pinot Noir stain w/ Black glaze on Cherry



Iron base coat w/ Black glaze on Maple



Amber stain w/ Chocolate glaze on Maple

Custom Paints and Stains

Have you found a stain or paint color that you just can't live without? Our Custom Finish program may be just what you are looking for!

Your Bishop dealer can send a paint color number or a physical sample of the color to us and we will match it.



Melamine Door Styles

Elegante



Slab Upper & Lower Doors Available for Full Access Cabinetry

Yosemite



Velluto




Slab Upper & Lower Doors Available for Full Access Cabinetry

Yosemite textured colors available



Elegante high gloss colors available



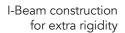
Velluto ultra matte colors available



Antracita

Framed Cabinet Boxes

The Basics Box



3/4" thick adjustable plywood shelves

Concealed hinges standard Soft-close hinges optional

1/2" thick furniture board bottoms

1/2" thick furniture board toe plates



1/2" thick furniture board backs

Wooden dovetail drawers with midgrade soft-close slides. Blum Tandem slides optional

Woodgrain laminate covered furniture board interiors

1/2" thick furniture board ends

The Standard Box

I-Beam construction for extra rigidity

3/4" thick adjustable plywood shelves

Concealed hinges standard Soft-close hinges optional

1/2" thick furniture board bottoms

1/2" thick furniture board toe plates



1/2" thick furniture board backs

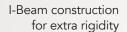
Wooden dovetail drawers with mid-grade soft-close slides. Blum Tandem slides optional

Woodgrain laminate covered furniture board interiors

1/2" thick plywood ends

Framed Cabinet Boxes

The Deluxe Box



3/4" thick adjustable plywood shelves

Concealed hinges standard Soft-close hinges optional

1/2" thick plywood bottoms

1/2" thick plywood toe plates



1/2" thick plywood backs

Wooden dovetail drawers with mid-grade soft-close slides. Blum Tandem slides optional

Woodgrain laminate covered plywood interiors

1/2" thick plywood ends

The Ultimate Box

I-Beam construction for extra rigidity

3/4" thick adjustable plywood shelves

Soft-close hinges standard

1/2" thick plywood bottoms

1/2" thick plywood toe plates



1/2" thick plywood backs

Wooden dovetail drawers with Blum soft-close slides

Real wood veneer interiors with clearcoat finish

3/4" thick plywood ends

Framed Cabinet Boxes

The Paint Box

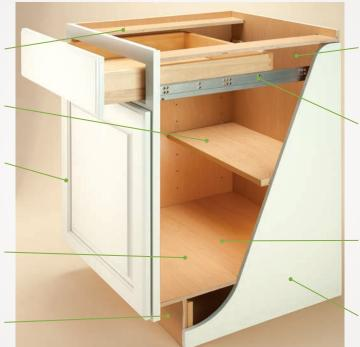
I-Beam construction for extra rigidity

3/4" thick adjustable plywood shelves

Concealed hinges standard Soft-close hinges optional

1/2" thick furniture board bottoms

1/2" thick furniture board toe plates



1/2" thick furniture board backs

Wooden dovetail drawers with mid-grade soft-close slides. Blum Tandem slides optional

Woodgrain laminate covered furniture board interiors

1/2" thick plywood on finished ends. 1/2" thick furniture board ends on unfinished ends

Drawer Options

Good



Dovetailed Wood Drawer Box Soft-close mid-grade slides

Better



Dovetailed Wood Drawer Box Blum Tandem full extension Soft-close slides

Full Access Cabinet Boxes

The Woodgrain Box

3/4" thick furniture board stretchers in base and vanity cabinets

3/4" thick adjustable plywood shelves

Soft-close hinges

3/4" thick furniture board bottoms

3/4" thick furniture board toe plates



3/4" thick furniture board hanging rails and captive MDF backs

Dovetail drawers with Blum soft-close slides. Blum Tandembox drawers are optional

Woodgrain laminate covered furniture board interiors

3/4" thick furniture board ends

The White Box

3/4" thick furniture board stretchers in base and vanity cabinets

3/4" thick adjustable furniture board shelves

Soft-close hinges

3/4" thick furniture board bottoms

3/4" thick furniture board toe plates



3/4" thick furniture board hanging rails and captive MDF backs

Dovetail drawers with Blum soft-close slides. Blum Tandembox drawers are optional

White laminate covered furniture board interiors

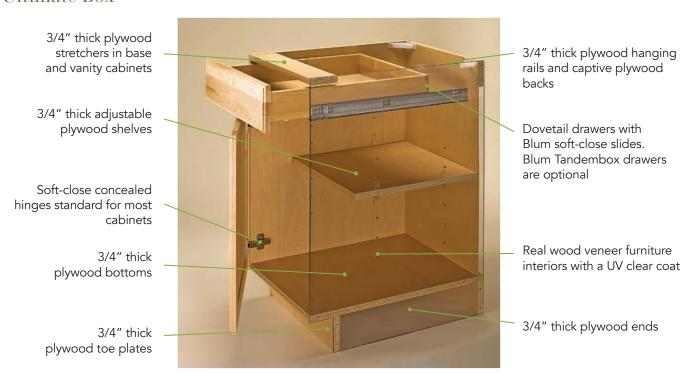
3/4" thick furniture board ends

Full Access Cabinet Boxes

The Deluxe Box



The Ultimate Box



Full Access Drawer Options



Wood Dovetail Drawers and Tandem with Blumotion Drawer Slides



Blum Tandembox with Blumotion







5640 Bell Rd Montgomery, AL 36116 www.bishopcabinets.com 800.410.2444 MADE IN THE USA

Your local Bishop dealer is:

