Design Elements Collection door style selections





Home is our place for rest and comfort, for joy and memories. As we tailor our homes to suit the needs of our families, they become a reflection of who we are.

Because cabinetry is such an integral part of our homes, Bishop Cabinets makes each cabinet to order so that you can structure your living spaces to best suit your particular needs. But cabinetry is about more than just structure, it is also about beauty. The combinations of wood species, door styles and finishes that you will find within these pages will give you literally hundreds of thousands of possibilities, so that you can create that fashion which perfectly defines you.

In this booklet you'll find door styles from our Design Elements Collection, which features custom-tailored doors. These door styles allow you to combine your choices of wood specie, door and drawer front type to create one-of-a-kind fashions.

The possibilities are limited only by your imagination.
The images shown on the following pages are only a small taste of those possibilities. After you've spent some time pondering what you might like, we invite you to visit your Bishop dealer to select your perfect style.

Inset Door Styles for Framed Cabinetry

Garden Home

Applied Molding Slab



Wood Shown Cherry Woods Offered All Domestic Woods Finish Shown Pinot Noir stain All Square **Drawer Fronts Applied Molding**

Slab shallow.

Raised Panel deep

2 1/4" Door Stiles

Grand Isle

Applied Molding Slab



Wood Shown Maple Woods Offered All Domestic Woods Finish Shown **Brilliant White** Paint

Doors All Square

Drawer Fronts Applied Molding Slab shallow Reverse Raised Panel deep

2 1/4" Door Stiles

Long Beach

Applied Molding Slab



Wood Shown Maple Woods Offered

Finish Shown **Custom Paint**

Doors All Square

Drawer Fronts **Applied Molding** Slab for shallow & deep

3" Door Stiles

New Ashford

Slab



Wood Shown Cherry Woods Offered All Domestic

Woods Finish Shown Custom stain

Doors All Square

Drawer Fronts Slab shallow Reverse Raised Panel deep

2 1/4" Door Stiles

Inset Door Styles for Framed Cabinetry

Old Town

Slab



Wood Shown
Maple
Woods Offered
All Domestic
Woods
Finish Shown
Light stain
Doors
All Square
Drawer Fronts
Slab shallow
Raised Panel deep
2 1/4" Door Stiles

South Hampton

Slab



Wood Shown Hickory Woods Offered All Domestic Woods

Finish Shown Natural finish with Chocolate glaze

Doors All Square

Drawer Fronts Slab shallow Grooved Reverse Raised Panel deep

2 1/4" Door Stiles

St Cloud

Slab



Wood Shown
Maple
Woods Offered
Cherry, Maple,
Oak
Finish Shown
Custom stain
with Black burnish
Doors
All Square
Drawer Fronts
Slab shallow
Reverse Raised

Panel deep

2 1/4" Door Stiles

Van Buren

Slab



Wood Shown Cherry Woods Offered All Domestic Woods

Finish Shown Cinnamon stain

Doors

All Square
Drawer Fronts
Slab shallow
Raised Panel deep
2 1/4" Door Stiles

Inset Door Styles for Framed Cabinetry


Beaded Frame Option



When an inset door style is used, cabinet face frames can be beaded as shown in the photo to the left.

When attempting to recreate the look of dark-stained antique furniture, it is often better not to bead the frames, as shown in the photo to the right.

Beaded frames are recommended with painted finishes as shown in the photo below.





Avon Park



Square



Cathedral



Arch



Slab



4/4



Raised Panel

The Avon Park door style features 2 1/4" stiles and rails with raised panels and offers several wood specie, door and drawer front options.

Wood Shown Cherry

Available Woods All Domestic Wood Species

Finish Shown Custom stain

Lower Doors Square

Upper Door Choices Square, Arched, Cathedral

Drawer Front Choices Slab, 4/4, Raised Panel

Bar Harbor



Square



Cathedral



Arch





4/4



Raised Panel

The Bar Harbor door style features 2 1/4" stiles and rails with raised panels and offers several wood specie, door and drawer front options.

Wood Shown Maple

Available Woods All Domestic Wood Species

Finish Shown Custom base coat with Oyster glaze

Lower Doors Square

Upper Door Choices Square, Arched, Cathedral

Drawer Front Choices Slab, 4/4, Raised Panel

Fair Haven







Cathedral



Arch



Slab



4/4



Raised Panel

The Fair Haven door style features 3" stiles and rails with raised panels and offers several wood specie, door and drawer front options.

Wood Shown Maple

Available Woods All Domestic Wood Species

Finish Shown Amber stain

Lower Doors Square

Upper Door Choices Square, Arched, Cathedral

Drawer Front Choices Slab, 4/4, Raised Panel

Pleasant Brook



Square



Cathedral



Arch



Slab

The Pleasant Brook door style features 2 1/4" stiles and rails with reverse raised panels and offers several wood specie, door and drawer front options.

Wood Shown Rustic Cherry

Available Woods All Domestic Wood Species

Finish Shown Natural finish with Oyster glaze

Lower Doors Square

Upper Door Choices Square, Arched, Cathedral

Drawer Front Choices Slab

Cape Cod

Slab

Reverse Raised Panel







Wood Shown Oak

Woods Offered All Domestic Woods

Finish Shown Custom base coat with Edgewear & Distress

Doors All Square

Drawer Fronts Choose Slab or Reverse Raised Panel

3" Door Stiles

Coral Gables

Reverse Raised Panel





Wood Shown Oak

Woods Offered Cherry, Maple, Oak

Finish Shown Offwhite base coat with Oyster glaze

Doors Square

Drawer Fronts Reverse Raised Panel

2 1/2" Door Stiles

Cottage Grove

Slab



Wood Shown Knotty Alder

Woods Offered All Domestic Woods

Finish Shown Natural finish with Mocha glaze

Doors All Square

Drawer Fronts Slab

Downey Lane

Slab

Reverse Raised Panel







Wood Shown Maple

Woods Offered All Domestic Woods

Finish Shown Ellie Gray Paint

Doors All Square

Drawer Fronts Choose Slab or Reverse Raised Panel

3" Door Stiles

East Windsor

Slab

Reverse Raised Panel







Wood Shown Maple

Woods Offered All Domestic Woods

Finish Shown Black base coat with Edgewear

Doors All Square

Drawer Fronts Choose Slab or Reverse Raised Panel

3" Door Stiles

Fifth Avenue

Raised Panel





Wood Shown Cherry

Woods Offered Cherry, Maple, Oak

Finish Shown Medium stain with Black glaze

Doors All Square

Drawer Fronts Raised Panel

3" Door Stiles

Fort Myers

Slab

Reverse Raised Panel







Wood Shown Cherry

Woods Offered All Domestic Woods

Finish Shown Medium stain

Doors

All Square

Drawer Fronts Choose Slab or Reverse Raised Panel

3" Door Stiles

Hilton Head

Reverse Raised Panel





Wood Shown Maple

Woods Offered All Domestic Woods

Finish Shown Espresso stain

Doors All Square

Drawer Fronts Reverse Raised Panel

3" Door Stiles

Klamath Falls

Slab

Reverse Raised Panel







Wood Shown Maple

Woods Offered All Domestic Woods

Finish Shown Custom Paint

Doors Square

Drawer Fronts Choose Slab or Reverse Raised Panel

3 1/2" Door Stiles

Lafeyette Square

Raised Panel





Wood Shown Maple

Woods Offered Cherry, Maple, Oak

Finish Shown Custom base coat with Mocha glaze

Doors Square

Drawer Fronts Raised Panel

2 1/2" Door Stiles



Lake Wales

Reverse Raised Panel



Wood Shown Cherry

Woods Offered Cherry, Maple, Oak

Finish Shown Pinot Noir stain with Black burnish

Doors All Square

Drawer Fronts Reverse Raised Panel

3" Door Stiles

Mount Shasta

Reverse Raised Panel





Wood Shown Cherry

Woods Offered Cherry, Maple, Oak

Finish Shown Light stain

Doors All Square

Drawer Fronts Reverse Raised Panel

2 1/2" Door Stiles

Mount Vernon

Slab





Raised Panel



Wood Shown Maple

Woods Offered All Domestic Woods

Finish Shown Pinot Noir stain

Doors Square

Drawer Fronts Choose Slab or Raised Panel

3 3/16" Door Stiles

Napa Valley

Slab





Reverse Raised Panel



Wood Shown Maple

Woods Offered All Domestic Woods

Finish Shown Brilliant White base coat with Chocolate glaze

Doors All Square

Drawer Fronts Choose Slab or Reverse Raised Panel

3" Door Stiles

North Andover

Slab

Reverse Raised Panel







Wood Shown Cherry Woods Offered All Domestic Woods Finish Shown Light Stain Doors Square Drawer Fronts Choose Slab or Reverse Raised Panel

2 1/4" Door Stiles

Park City

Slab

Reverse Raised Panel







Wood Shown Cherry Woods Offered All Domestic Woods Finish Shown Obsidian Stain Doors All Square Drawer Fronts Choose Slab or Reverse Raised Panel 3" Door Stiles

Punta Cana

Slab





Wood Shown Maple Woods Offered Cherry, Maple Finish Shown Espresso stain Doors Slab Veneer, plain sliced, not book matched Drawer Fronts Slab Veneer, plain sliced, not book matched

San Francisco

Pillowtop Slab





Cherry
Woods Offered
Cherry, Maple
Finish Shown
Cinnamon stain
Doors
Pillowtop Veneer,
plain sliced, not
book matched
Drawer Fronts
Pillowtop Veneer,
plain sliced, not
book matched

Wood Shown

Ventura Way

Raised Panel



Wood Shown Maple

Woods Offered Cherry, Maple, Oak

Finish Shown Custom base coat with Chocolate glaze

Doors All Square

Drawer Fronts Raised Panel

3" Door Stiles

Walden Pond

Recessed Panel





Wood Shown Maple

Woods Offered Maple

Finish Shown Chestnut stain

Doors All Square

Drawer Fronts Recessed Panel

2 1/2" Door Stiles

Warm Springs

Reverse Raised Panel



Wood Shown Maple

Woods Offered Cherry, Maple, Oak Finish Shown Natural finish with Mocha glaze

Doors Square

Drawer Fronts Reverse Raised Panel

2 1/2" Door Stiles



1/2" Overlay Door Styles for Framed Cabinetry

Castle Glen







Cathedral



Arch



Slak

The Castle Glen door style features 2 1/4" stiles and rails with raised panels and offers several door and wood specie options.

Wood Shown Rustic Hickory

Available Woods All Domestic Wood Species

Finish Shown Light stain with Mocha glaze

Lower Doors Square

Upper Door Choices Square, Arched, Cathedral

Drawer Fronts Slab

2 1/4" Door Stiles




Wood Species for Framed and Full Access Cabinetry



Wood Finishes for Framed and Full Access Cabinetry

Samples of Stains, Base Coats and Paints

These samples are only a small example of the thousands of paints, stains and base coats available. See your Bishop dealer for more!



Wood Finishes for Framed and Full Access Cabinetry

Hand-Applied Finish Techniques


Add any combination of these techniques to stains or base coats to create one-of-a-kind Old World finishes!



Glaze (chocolate) Shown on Offwhite base coat



Edgewear Shown on Black base coat



Physical Distress Shown on Brilliant White base coat with Oyster glaze

Samples of Glazed Finishes



Light stain w/ Black glaze on Cherry



Custom base coat w/ Chocolate glaze on Maple



Pinot Noir stain w/ Black glaze on Oak



Custom base coat w/ Chocolate glaze on Maple



Natural finish w/ Black glaze on Oak



Obsidian stain w/ Chocolate glaze on Cherry



Custom base coat w/ Chocolate glaze on Oak



Custom base coat w/ Oyster glaze on Maple



Offwhite base coat w/ Oyster glaze on Maple



Driftwood stain w/ Black glaze on Cherry



Medium stain w/ Mocha glaze on Cherry



Offwhite base coat w/ Oyster glaze on Oak



Custom base coat w/ Oyster glaze Edgewear on Maple



Custom stain w/ Black glaze on Cherry



Custom base coat w/ Mocha glaze on Oak



Light stain w/ Mocha glaze on Maple



Offwhite base coat w/ Chocolate glaze on Maple



Natural finish w/ Black glaze on Hickory



Pinot Noir stain w/ Black glaze on Cherry



Light stain w/ Oyster glaze on Cherry



Amber stain w/ Chocolate glaze on Maple

Custom Paints and Stains

Have you found a stain or paint color that you just can't live without? Our Custom Finish program may be just what you are looking for!

Your Bishop dealer can send a paint color number or a physical sample of the color to us and we will match it.



Foil Door Styles for Full Access Cabinetry

FR01, FR11





Line Grain Name Direction

FR01 Vertical FR11 Horizontal (shown)

Foil Category Round

Foil Color Shown Macassar Gloss

FR02, FR12





Line Grain Name Direction

FR02 Vertical (shown)
FR12 Horizontal

Foil Category Round

Foil Color Shown Olive Gloss

FR03, FR13





Line Grain Name Direction

FR03 Vertical (shown) FR13 Horizontal

Foil Category Round

Foil Color Shown Carbon Gloss

FR04, FR14





Line Grain Name Direction

FR04 Vertical (shown)
FR14 Horizontal

Foil Category Round

Foil Color Shown Cranberry Gloss

Foil Door Styles for Full Access Cabinetry

FR05, FR15





Line Grain
Name Direction
FR05 Vertical
FR15 Horizontal
(shown)
Foil Category
Round

Foil Color Shown Maria Rose Gloss

FF01, FF11





Line Grain Name Direction

FF01 Vertical (shown)
FF11 Horizontal

Foil Category
Flat with matching
or blending edgebanding

Foil Color Shown Ebony Gloss

FF02, FF12





Line Grain Name Direction

FF02 Vertical (shown) FF12 Horizontal

Foil CategoryFlat with
Aluminum color

Edgebanding

Foil Color Shown Orange Gloss

FF03, FF13





Line Grain Name Direction

FF03 Vertical (shown) FF13 Horizontal

Foil Category
Flat with Steel color Edgebanding

Foil Color Shown Black Gloss

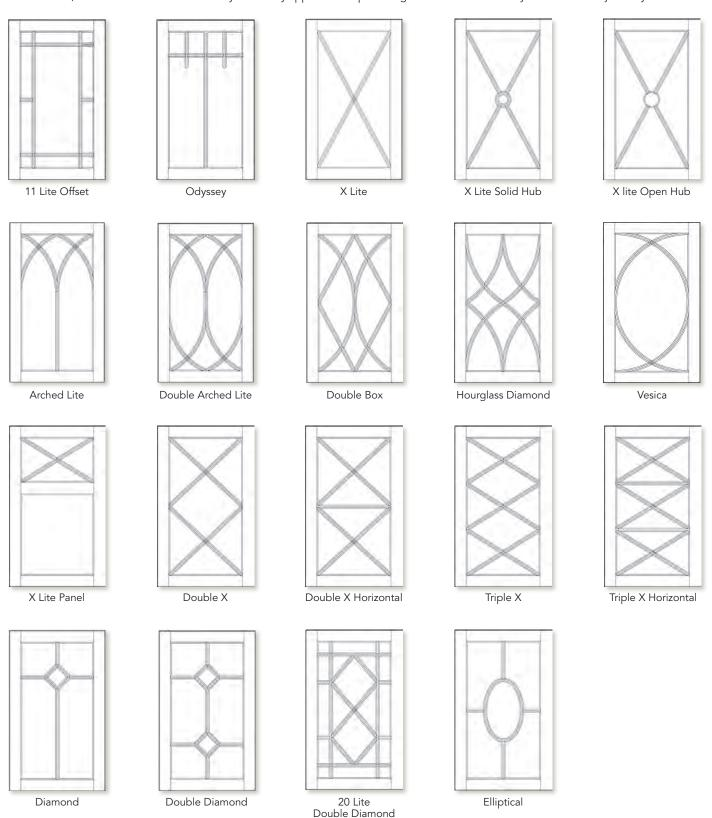
Samples of Foil Colors





Specialty Mullion Doors for Framed and Full Access Cabinetry

If you are looking for something a little different to create a focal point, one of these specialty mullion doors with your favorite glass may be just what you are looking for. Even though our cabinetry is considered semi-custom, we still enjoy being able to offer truly high-end accent doors. In fact, these doors are so custom that you actually approve a shop drawing of each one before they are hand-made just for you.



Accent Metal Doors for Framed and Full Access Cabinetry

Door Frames

Add a contemporary flair to your design by combining metal door frames with decorative inserts to create stunning accent doors!



M02 Aluminum finish (shown) Brushed Stainless Steel finish



M03 Aluminum finish (shown) M03S Brushed Stainless Steel finish



M04 Aluminum finish (shown) M04S Brushed Stainless Steel finish



M05 Aluminum finish (shown) Brushed Stainless Steel finish

Inserts for Metal Doors



Satin Glass



Reeded Glass



Clear Glass



Listral D Glass



Master Carre Glass



Austral Glass



White Glass



Platinum Ice Acrylic



Brushed Stainless Laminate



Aluminum Laminate



Fossil Leaves Resin



Beargrass Resin





Linea Ivory Resin



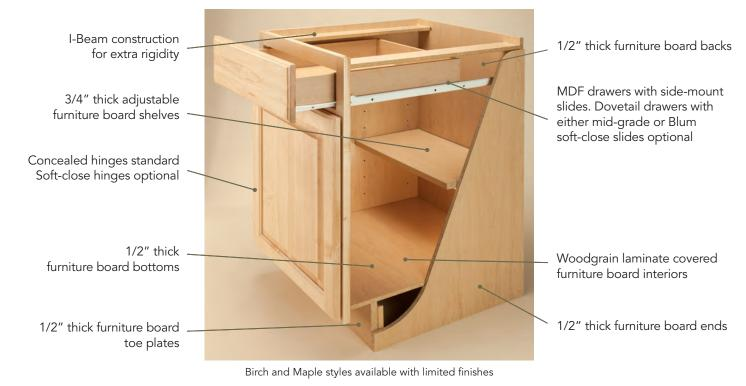
Wisp Silver Resin



Quattro Carbon Resin

Framed Cabinet Boxes

The Basics Box

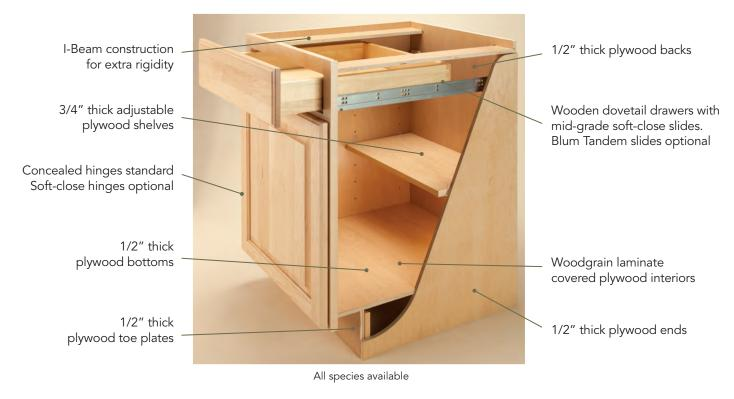


The Standard Box

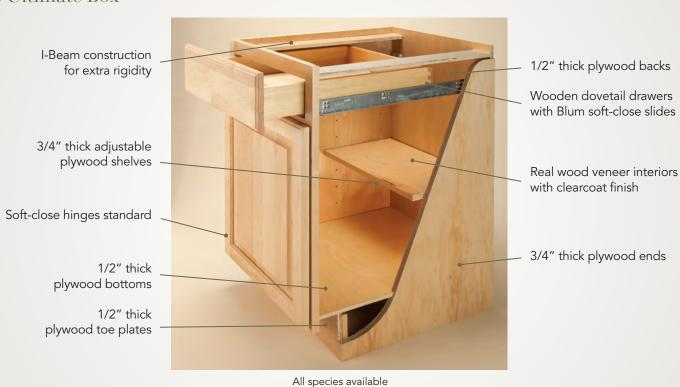


Framed Cabinet Boxes

The Deluxe Box

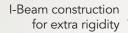


The Ultimate Box



Framed Cabinet Boxes/Drawer Options

The Paint Box



3/4" thick adjustable furniture board shelves

Concealed hinges standard Soft-close hinges optional

1/2" thick furniture board bottoms

1/2" thick furniture board toe plates



1/2" thick furniture board backs

MDF drawers with side-mount slides. Dovetail drawers with either mid-grade or Blum soft-close slides optional

Woodgrain laminate covered furniture board interiors

1/2" thick furniture board ends

Maple and Birch wood species available only with painted or basecoat finishes

Drawer Options

Good



Fiber Drawer Box Side Mount Epoxy Coated Slides

Better



Dovetailed Wood Drawer Box Mid Grade Full Extension Soft Close Slides

Best



Dovetailed Wood Drawer Box Blum Tandem Full Extension Soft Close Slides

Full Access Cabinet Boxes

The Woodgrain Box

3/4" thick furniture board stretchers in base and vanity cabinets

3/4" thick adjustable furniture board shelves

Self-close concealed hinges. Soft-close hinges optional for most cabinets

3/4" thick furniture board bottoms

3/4" thick furniture board toe plates



All species available

3/4" thick furniture board hanging rails and captive MDF backs

Dovetail drawers with midgrade slides. Dovetail drawers with Blum soft-close slides and Blum Tandembox drawers are optional

Woodgrain laminate covered furniture board interiors

3/4" thick furniture board ends

The White Box

3/4" thick furniture board stretchers in base and vanity cabinets

3/4" thick adjustable furniture board shelves

Self-close concealed hinges. Soft-close hinges optional for most cabinets

3/4" thick furniture board bottoms

3/4" thick furniture board toe plates



Melamine and Foils only

3/4" thick furniture board hanging rails and captive MDF backs

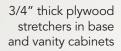
Dovetail drawers with midgrade slides. Dovetail drawers with Blum soft-close slides and Blum Tandembox drawers are optional

White laminate covered furniture board interiors

3/4" thick furniture board ends

Full Access Cabinet Boxes

The Deluxe Box



3/4" thick adjustable plywood shelves

Self-close concealed hinges. Soft-close hinges optional for most cabinets

3/4" thick plywood bottoms

3/4" thick plywood toe plates



All species available

3/4" thick plywood hanging rails and captive plywood backs

Dovetail drawers with midgrade slides. Dovetail drawers with Blum soft-close slides and Blum Tandembox drawers are optional

Woodgrain laminate interiors

3/4" thick plywood ends

The Ultimate Box

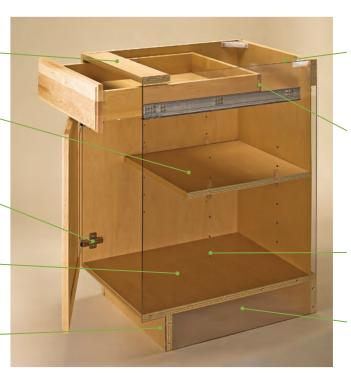
3/4" thick plywood stretchers in base and vanity cabinets

3/4" thick adjustable plywood shelves

Soft-close concealed hinges standard for most cabinets

3/4" thick plywood bottoms

3/4" thick plywood toe plates



All species available

3/4" thick plywood hanging rails and captive plywood backs

Dovetail drawers with Blum soft-close slides. Blum Tandembox drawers are optional

Real wood veneer furniture interiors with a UV clear coat

3/4" thick plywood ends

Full Access Drawer Options



- Dovetailed Wood Drawer Box
- Mid-Grade Full Extension
- Soft-Close Undermount Slides



- Dovetailed Wood Drawer Box
- Tandem with Blumotion Full Extension
- Soft-Close Undermount Slides



- Blum Tandembox with Blumotion
- Metal Sides with Integrated Concealed Slides
- Full-Extension Soft-Close















5640 Bell Rd Montgomery, AL 36116 www.bishopcabinets.com 800.410.2444 MADE IN THE USA

Your local Bishop dealer is:



Because printed media cannot accurately portray colors, tones and textures, a physical sample of the exact specie (where applicable), door style and color should be seen before making a final decision. Specifications noted herein are subject to change without notice.